





73 Series Spectrophotometers

The 73 series introduces four new spectrophotometers to the extensive Jenway range. These spectrophotometers use icon driven software and have an improved navigation system for easy and intuitive usability. The 73 series spectrophotometers are ideal for use in education and routine quality control applications.



Introducing the 73 series

The four new spectrophotometers in the 73 series range include models 7300 and 7310 which cover the visible region of the spectrum; the 7305 and 7315 models use a flash xenon lamp to extend the wavelength range into the UV region of the spectrum.

The basic models, 7300 and 7305, feature measurement modes for % transmittance, absorbance and concentration. The advanced models, 7310 and 7315, introduce additional measurement modes such as scanning, kinetics and quantitation.

Key features

- 5nm spectral bandwidth
- Absorbance range -0.3 to 2.5 Abs
- Icon driven software
- Results and method saving to USB memory stick (models 7310/7315 only)
- Autologging capabilities
- Free bi-directional PC software
- 3 year warranty including xenon lamp
- Extensive range of accessories



Improved optics



The new 73 series have improved optics resulting in all four models having a narrow spectral bandwidth of 5nm and an absorbance range of -0.3 to 2.5 Abs.

The 7305 and 7315 models use a 'press to read', xenon lamp to give more accurate readings and extend lamp life. The xenon lamp is covered by a three year warranty.

The 7300 and 7310 models have a tungsten halogen lamp with a lamp save feature which enables the lamp to be turned off automatically after periods of inactivity.

Advanced communications



The entire range has been designed with improved communication in mind. All of the units have an RS232 serial port for connection to a PC or a serial printer. All of the models are supplied with free bi-directional PC software, enabling the instrument to be controlled via the PC. The PC software suite provides enhanced post measurement tools and easy exportation of results to Microsoft Excel®.

The 7310 and 7315 models have the additional feature of an easy access USB port on the front of the unit which enables results to be stored directly to a USB memory stick, for easy transfer of data. The advanced models can store up to 240 methods which can be copied from one unit to another using the USB capability, effectively cloning the instrument.

Ready to go...

All 73 series spectrophotometers are fitted with a single 10x10mm cuvette holder and supplied with 100 disposable cuvettes, instruction manual, universal power supply, PC software on CD ROM and an interface cable. The 7310 and 7315 models are also supplied with a 2GB USB memory stick.

Free software upgrades are also available to download from www.jenway.com.

All units are covered by a 3 year warranty.




Instrument design



The design of the 73 series spectrophotometers cleverly minimises the overall footprint by encompassing the large, graphical display into the lid of the unit. The easy to read display is ideal for demonstrations and enables live spectrum and kinetics scans to be clearly viewed.

To save additional space all the units have the option of an integrated printer. All of the units use icon driven software for easy, intuitive navigation.

Enhanced features



The advanced 7310 and 7315 models have enhanced security features enabling the instrument and methods to be locked, preventing unauthorised changes to the instrument settings and method parameters. The home page can also be customised to provide a personalised menu. Selected modes can be deactivated which is ideal for teaching laboratories where access to certain measurement modes needs to be restricted.




All four units have autologging capabilities which enable repeat measurements of the same sample to be performed with a selected time interval between each measurement. The results can quickly and easily be printed using the optional integrated printer, or an external serial printer; results can also be saved directly to the USB memory stick (models 7310/7315 only).

73 series accessories

The 73 series has been designed to enhance productivity by offering an extensive range of accessories. Available active accessories include an automated 8 position cuvette holder, sipper pump, Peltier and a combined sipper Peltier pump. A full range of passive accessories can also be fitted including adjustable path length (10 to 100mm) cuvette holders, single water heated cuvette holders, test tube holders and micro-cuvette holders.

Accessory features

- Multiple sample measurement
- Reproducible sample volumes
- Temperature control
- Instant results
- Variable path length
- Printers and PC Software



Automatic 8 position cuvette holder



To increase productivity and throughput rate there is an automated 8 position cuvette holder (1) for multiple sample measurement. The automated cuvette holder accepts standard 10x10mm path length cuvettes. **Part code: 735 401**

Temperature control



For applications where the temperature of the sample needs to be controlled Jenway offer two options. The first is an electronic Peltier accessory (3) which enables sample temperature to be controlled between 20° C to 50° C. The second option is a single water heated cuvette holder (6) which requires a circulating water bath and has an operating temperature range of 5° C to 50° C.

Part code: 735 301 Part code: 736 201

Sipper pump



For safe and effective sample handling Jenway offer a sipper pump (2) which circulates samples and can be programmed to deliver reproducible sample volumes. A flow through cuvette must be used with the sipper pump. **Part code: 735 201**

Combined sipper Peltier



The combined sipper Peltier pump combines the functionality of both the sipper pump and the Peltier enabling sample temperature to be controlled while the sample is being circulated. **Part code: 735 701**

Accessory product codes

Part Code	Description		
660 101	Internal printer		
735 401	Automatic 8 position cuvette holder		
735 201	Sipper pump		
735 301	Peltier		
735 701	Combined Sipper/Peltier pump		
735 801	10x10mm path length cuvette holder		
736 001	10 to 100mm path length cuvette holder		
735 901	16/24mm test tube holder		
736 101	Micro-cuvette holder with reduced aperture		
736 201	Water heated 10x10mm path length cuvette		
	holder		
735 601	Boiling tube holder		
735 001	Dust cover		
019 146	2GB USB Memory stick for extended memory		
	(7310/7315 only)		



Passive accessories



Jenway also offer an extensive range of passive accessories to use with the 73 series spectrophotometers.

For cuvettes with a variable path length between 10 and 100mm we offer an adjustable path length cuvette holder. **Part code: 736 001**

For small sample volumes down to 50µl we offer a micro-cuvette holder. **Part code: 736 101**

For large sample volumes we offer a test tube holder (4) which can hold test tubes up to 100mm in height with diameters of 13, 16 and 24mm. Jenway also offer a boiling tube holder which can hold boiling tubes up to 150mm in height with a diameter of 25mm.

Part code: 735 901 Part code: 735 601

Cuvettes



Jenway offer a range of glass and quartz cuvettes as well as disposable plastic cuvettes. The glass and quartz cuvettes are available in a range of path lengths from 10 to 100mm. Jenway also offer a range of glass and quartz flow-through and micro-volume cuvettes.

Printer



For instant results Jenway offer a printer which can be easily fitted into the top of the spectrophotometer to save bench space. The integrated printer enables spectrum and kinetics curves to be printed as well as results tables and analysis summary. The user name and method parameters are printed on all results. **Part code: 660 101**

73 series PC software

Every spectrophotometer in the 73 series range is supplied with free bi-directional PC software which enables the instrument to be controlled via the PC. The PC software suite features measurement modes for photometrics, concentration, spectrum scanning, quantitation and kinetics as well as enhanced data manipulation tools. Results can easily be exported to Excel[®] and charts can simply be copied. The PC software suite increases the number of results and methods which can be stored and it enables multiple results to be displayed simultaneously as well as spectrum and kinetics curves.

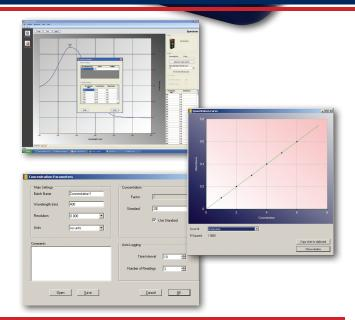
Easy to use, anywhere!



Through RS232 connection to PC, the software provides full emulation of all the instrument's functions and enables the instrument to be directly driven from a PC. The PC software also enables any optional accessories to be driven from a PC.

The settings menu in each measurement mode enables easy and simple set up of method parameters which can be saved for future use.

The print options menu enables printouts to be customised to your requirements. Options available include results tables, spectrum and kinetics curves and analysis results. The user login identification and summary of the method parameters is also printed to enable traceability of results.



Software upgrades are available to download from www.jenway.com.



Resolution Selectable 1/0.1/0.01/0.001- Calibration Blank with a single standard or factor Factor 0.001 to 10000 Standard 0.001 to 1000 - Units no units, %, ppm, EBC, SRM, mEq/l, mEq, M, mM, µM, nM, U, U/l, U/ml, g/l, mg/l, µg/l, ng/l, g/dl mg/dl, µg/dl, mg/ml, µg/ml, ng/ml, µg/µl, ng/µl, mol/l Quantitation - Range - - -300 to 9999 Resolution - Selectable 1/0.1/0.01/0.001 Selectable 1/0.1/0.010 Calibration - Resolution - Curve fit statistics - Quadratic, quadratic through zero, linear, linear through zero, interpolate Kinetics - Measurement time - - Selectable 1/0.1/0.01/0.001 Display - Graphical and concentration Analysis - Concentration, rate of change, initial and fine absorbance or % transmittance		7300	7305	7310	7315	
Range 320 to 1000nm 198 to 1000nm 320 to 1000nm 198 to 1000nm Light source Tungsten halogen lamp Xenon lamp Tungsten halogen lamp Xenon lamp Resolution 1nm 2.2nm Xenon lamp Xenon lamp Repeatibility 0.5nm Spectral bandwidth Spectral bandwidth Xenon lamp Photometrics 0 to 199.9% Xenon lamp Xenon lamp Accuracy	Wavelength					
Light sourceTungsten halogen lampXenon lampTungsten halogen lampXenon lampResolution1mmAccuracy		320 to 1000nm	198 to 1000nm	320 to 1000nm	198 to 1000nm	
Resolution 1mm Accuracy ±2nm Repeatibility ±0.5nm Photometrics 5nm Transmittance 0 to 199.9% Absorbance -0.300 to 2.500A Accuracy ±1%T, ±0.01Abs at 1.000 Absorbance Resolution 0.193.70.001A Concentration -300 to 9999 Resolution 0.194.70.001A Concentration -300 to 9999 Resolution 0.001 to 10000 Standard -0.001 to 10000 Standard 0.001 to 10000 Standard -0.001 to 10000 Standard -0.001 to 10000 Standard -0.001 to 10000 Galibration	<u> </u>					
Accuracy 120m Repeatibility 40,5m Spectral bandwidth 5nm Photometrics Transmittance 0 to 199.9% Accuracy 21%T,2001Abs at 1.000 Absorbance Resolution 0.1937,0001A Concentration Range 300 to 9999 Resolution 300 to 9999 Resolution 3100 to 9999 Resolution 0.100,00001A Concentration 300 to 9999 Resolution 0.10001 to 10000 Standard 0.0001 to 10000 Standard 0.0001 to 10000 Out to 10000 Units no units, %, ppm, EBC, SRM, mEq/, mEq, M, mM, J, M/, M, U, U/, U/ml, g/, mg/, µg/, ng/, g/dl mg/dl, µg/dl, mg/ml, µg/µl, ng/µl, mg/µl, mg/µl, mg/µl, mg/l, mg/l, mg/l, ng/l, g/gl Resolution - Selectable 1/0.1/0.01/0.001 Calibration - Blank with up to 6 standards Curve fit statistics Resolution - 2 to 9999 Resolution Selectable 1/0.1/0.01/0.001 Calibration - Blank with a single standard or factor Kinetics Kinetics Kinetics Spectrum Scan interval Zi to 9999 sconds. Calibration Selectable 1/0.1/0.001 Display Concentration, rate of change, initial and fine absorbance or % transmittance and peak and valleys Other GLP - Current time and date, user ID, instrument lock and method lock Method storage 240 Results storage 240 Results storage 240 Results storage 240 Results storage 240 Results storage 257 × 400 × 220 m						
Repeat billity 10.5nm Spectral bandwidth 5nm Photometrics 5nm Photometrics 5nm Photometrics 0 to 199 9% Absorbance -0.300 to 2.500A Accuracy ±1%T, ±0.01Abs at 1.000 Absorbance Resolution 0.1%T, 0.001A Concentration				±2nm		
Spectral bandwidth 5nm Photometrics 0 to 199.9% Absorbance 0.300 to 2.500A Accuracy ±1%T, ±0.01Abs at 1.000 Absorbance Resolution 0.1%T, 0.001A Concentration Selectable 1/0.1/0.01/0.001 Galibration Selectable 1/0.1/0.01/0.001 Calibration Selectable 1/0.1/0.01/0.001 Galibration Selectable 1/0.1/0.01/0.001 Standard 0.001 to 1000 Units no units, %, ppm, EBC, SRM, mEq/l, mEq, M, mM, µM, nM, UJ, U/i, U/ml, g/l, mg/l, g/dl mg/dl, µg/dl, µg/ll, µg/ll, ng/ll, µg/ll, ng/ll, µg/ll, ng/l, g/dl mg/dl Quantitation - - Range - - -300 to 9999 Resolution - Blank with a single standard or factor - Quantitation - Selectable 1/0.1/0.01/0.001 - Calibration - Blank with up to 6 standards - Curve fit statistics - Quadratic quadratic through zero, interpolate - Kinetios - - 2 to 9999 seconds - Galibration - Selectable 1/0.1/0.01/0.001 - <td>-</td> <td></td> <td></td> <td></td> <td></td>	-					
Photometrics Image: Standard Standa						
Absorbance 0.300 to 2 500A- Accuracy ±1%T, ±0.01Abs at 1.000 Absorbance Resolution 0.1%T, 0.01A Concentration 0.1%T, 0.01A Range -300 to 9999 Resolution Selectable 1/0.1/0.01/0.001- Calibration Blank with a single standard or factor Standard 0.001 to 1000 Units no units, %, ppm, EBC, SRM, mEq/l, mEq, M, mM, µM, nM, U, U/l, U/ml, g/l, mg/l, µg/l, ng/l, g/dl Masorbance -300 to 9999 Range - no units, %, ppm, EBC, SRM, mEq/l, mEq, M, mM, µM, nM, U, U/l, U/ml, g/l, mg/l, µg/l, ng/l, g/dl Mastrition - Range - Gurwafitstatistics - Quadratic, quadratic through zero, linear, linear						
Accuracy ±1%T, ±0.01Abs at 1.000 Absorbance	Transmittance			- 0 to 199.9%		
Resolution 0.1%T, 0.001A Concentration Range -300 to 9999 Resolution Selectable 1/0.1/0.01/.001- Calibration Blank with a single standard or factor Factor 0.001 to 10000 Standard 0.001 to 1000 Ounits no units, %, ppm, EBC, SRM, mEq/l, mEq, M, mM, JM, MM, U, U/l, U/ml, g/l, mg/l, g/dl mg/dl, mg/dl, mg/ll, mg/ll, mg/ll, mg/l, mg/l, mg/l, g/dl mg/dl, mg/ml, ug/ml, ng/ml, ug/ul, mol/l Quantitation - - Range - - - Resolution - Selectable 1/0.1/0.01/0.001 - Calibration - Selectable 1/0.1/0.01/0.001 - Calibration - - - - Calibration - - Quadratic, quadratic through zero, linear, linear, through zero, interpolate - Kinetics - - 2 to 9999 seconds - Calibration -	Absorbance			-0.300 to 2.500A		
Resolution 0.1%T, 0.001A Concentration Range -300 to 9999 Resolution Selectable 1/0.1/0.01/0.001 Calibration Blank with a single standard or factor Factor 0.001 to 1000 Standard 0.001 to 1000 Ounits no units, %, ppm, EBC, SRM, mEq/l, mEq/l, mg/nl, ug/ul, mg/ul, mg/l, mg/l, g/dl mg/dl, ug/dl, mg/ml, ug/ml, ng/ml, ug/ul, ng/ul, mg/l, mg/l, g/dl mg/dl, ug/dl, mg/ml, ug/ml, ng/ml, ug/ul, ms/ul, mol/l Quantitation - - Range - - Range - - Clibration - Selectable 1/0.1/0.01/0.001 Calibration - - Quadratic through zero, linear, linear through zero, linear, linear through zero, linear, linear through zero, interpolate Kinetics - - 2 to 9999 seconds Kasolution - - 2 to 9999 seconds Calibration - - 2 to 9999 seconds Calibration - - - - Sclibration - - 2 to 9999 seconds - Calibration - Graphical and	Accuracy		±1%T, ±0.0	1Abs at 1.000 Absorbance		
Range 300 to 9999 Resolution Selectable 1/0.1/0.01/0.001 Calibration Blank with a single standard or factor Factor 0.001 to 1000 Standard 0.001 to 1000 Units no units, %, ppm, EBC, SRM, mEq/L mEq, M, mM, µM, nM, U, U/I, U/mI, g/L, mg/L, µg/L, ng/L, g/L Quantitation				0.1%T, 0.001A		
Resolution Selectable 1/0.1/0.01/0.001 Calibration Blank with a single standard or factor Factor 0.001 to 10000 Standard 0.001 to 10000 Units no units, %, ppm, EBC, SRM, mEq/l, mEq, M, mM, µM, nM, U, U/l, U/ml, g/l, mg/l, µg/l, ng/l, g/dl mg/dl, µg/dl, mg/ml, µg/ml, ng/ml, µg/µl, ng/µl, mol/l Quantitation - Range -	Concentration					
Calibration Blank with a single standard or factor Factor 0.001 to 10000 Standard 0.001 to 10000 Units no units, %, ppm, EBC, SRM, mEq/l, mEq, M, mM, JuM, nM, U, U/l, U/nl, g/l, mg/l, µg/l, ng/l, g/dl Quantitation	Range					
Factor 0.001 to 10000 Standard 0.001 to 1000 Units no units, %, ppm, EBC, SRM, mEq/l, mEq, M, mM, µM, nM, U, U/l, U/ml, g/l, mg/l, µg/l, ng/l, g/dl Quantitation - Range - Resolution - Selectable 1/0.1/0.01/0.001 Calibration - Selectable 1/0.1/0.01/0.001 Calibration - Quadratic, quadratic through zero, linear, linear through zero, interpolate Kinetics Kinetics Measurement time - 2 to 9999 seconds Resolution - Resolution - Resolution - Calibration - - Quadratic, quadratic through zero, linear, linear through zero, interpolate Kinetics - Measurement time - - - Resolution - Resolution - Selectable 1/0.1/0.01/0.001 Display - Garaphical and concentration Analysis - Selectable 1, 2 or 5nm	Resolution					
Standard 0.001 to 1000 Units no units, %, ppm, EBC, SRM, mEq/l, mEq, M, mM, µM, nM, U, U/l, U/ml, g/l, mg/l, µg/l, ng/l, g/dl mg/dl, µg/dl, mg/ml, µg/µl, ng/µl, mg/l, µg/l, ng/l, g/dl mg/l, µg/l, ng/l, ng/l, g/dl mg/l, µg/l, ng/l, µg/l, ng/l, g/dl mg/l, µg/l, ng/l, µg/l, ng/l, g/dl mg/l, µg/l, ng/l, µg/l, ng/l, ng/l, g/dl mg/l Quantitation<	Calibration					
Units no units, %, ppm, EBC, SRM, mEq/l, mEq, M, mM, µM, nM, U, U/l, U/ml, g/l, mg/l, µg/l, ng/l, g/dl Quantitation	Factor	0.001 to 10000				
mg/dl, µg/dl, mg/ml, µg/ml, ng/ml, µg/µl, ng/µl, mol/l, mmol/l Quantitation Range - Resolution - Calibration - Calibration - Curve fit statistics - Quadratic, quadratic through zero, linear, linear through zero, interpolate Kinetics Measurement time - Calibration - Resolution - Resolution - Calibration - Resolution - Resolution - Resolution - Resolution - Resolution - Spetrum - Scan interval - Analysis - Soluter - GLP - Method storage - Quadratic dup attached USB - Removable media - Selectable 1, 2 or 5nm Analysis - Current time and date, user ID, instrument lock and method lock Method storage - 24	Standard			0.001 to 1000		
Quantitation - -	Units	no units, %, ppm, EBC, S	RM, mEq/l, mEq, M, i	mM, μM, nM, U, U/l, U/ml, g/l	, mg/l, μg/l, ng/l, g/dl	
Range		mg/dl,	μg/dl, mg/ml, μg/ml,	ng/ml, µg/µl, ng/µl, mol/l, mr	nol/l	
New of the test of the test of	Quantitation					
Calibration-Blank with up to 6 standardsCurve fit statistics-Quadratic, quadratic through zero, linear, linear through zero, interpolateKineticsKineticsCalibrationCalibration-Blank with a single standard or factorResolution-Selectable 1/0.1/0.01/0.001DisplayAnalysis-Concentration, rate of change, initial and fina absorbance or % transmittanceSpectrum-Selectable 1, 2 or 5nmAnalysis-Selectable 1, 2 or 5nmAnalysisGLP-Current time and date, user ID, instrument lock and method lockMethod storage-240Removable media-240Removable media-USB (supplied)OutputsAnalogue, RS232, Integral printerUSB, Analogue, RS232, Integral printer	Range			300 to 9	9999	
Curve fit statistics-Quadratic, quadratic through zero, linear, linear through zero, interpolateKineticsMeasurement time2 to 9999 secondsCalibrationBlank with a single standard or factorResolutionSelectable 1/0.1/0.01/0.001DisplayGraphical and concentrationAnalysisConcentration, rate of change, initial and finate absorbance or % transmittanceSpectrumSelectable 1, 2 or 5nmAnalysisSelectable 1, 2 or 5nmAnalysisCurrent time and date, user ID, instrument lock and method lockMethod storage240Removable media-USB (supplied)OutputsAnalogue, R5232, Integral printerUSB, Analogue, R5232, Integral printer	Resolution			Selectable 1/0.1/0.01/0.00	1	
Number of the set of the se	Calibration			Blank with up to 6 standa	ards	
KineticsMeasurement time2 to 9999 secondsCalibration-Blank with a single standard or factorResolution-Selectable 1/0.1/0.01/0.001DisplayAnalysis-Concentration, rate of change, initial and fina absorbance or % transmittanceSpectrumScan interval-Selectable 1, 2 or 5nmAnalysisAbsorbance or % transmittance and peak and valleysOtherGLP-Current time and date, user ID, instrument lock and method lockMethod storage-240Removable media-240Qutputs-USB (supplied)OutputsAnalogue, RS232, Integral printerUSB, Analogue, RS232, Integral printer	Curve fit statistics			Quadratic, quadratic thro	ough zero, linear,	
Measurement time2 to 9999 secondsCalibration-Blank with a single standard or factorResolution-Selectable 1/0.1/0.01/0.001DisplayAnalysis-Concentration, rate of change, initial and fina absorbance or % transmittanceSpectrum-Selectable 1, 2 or 5nmAnalysisScan interval-Selectable 1, 2 or 5nmAnalysisGLP-Current time and date, user ID, instrument lock and method lockMethod storage-240Results storage-Limited by attached USBRemovable mediaUSB (supplied)OutputsAnalogue, RS232, Integral printerUSB, Analogue, RS232, Integral printer				linear through zero, inter	polate	
Calibration-Blank with a single standard or factorResolution-Selectable 1/0.1/0.01/0.001Display-Graphical and concentrationAnalysis-Concentration, rate of change, initial and fina absorbance or % transmittanceSpectrum-Selectable 1, 2 or 5nmAnalysis-Selectable 1, 2 or 5nmAnalysis-Selectable 1, 2 or 5nmAnalysisBLP-Current time and date, user ID, instrument lock and method lockMethod storage-240Results storage-Limited by attached USBRemovable media-USB (supplied)OutputsAnalogue, RS232, Integral printerUSB, Analogue, RS232, Integral printer	Kinetics					
Resolution-Selectable 1/0.1/0.01/0.001Display-Graphical and concentrationAnalysis-Concentration, rate of change, initial and fina absorbance or % transmittanceSpectrum-Selectable 1, 2 or 5nmScan interval-Selectable 1, 2 or 5nmAnalysisGLP-Absorbance or % transmittance and peak and valleysMethod storage-Current time and date, user ID, instrument lock and method lockMethod storage-240Results storage-Limited by attached USBRemovable media-USB (supplied)OutputsAnalogue, RS232, Integral printerUSB, Analogue, RS232, Integral printer	Measurement time			2 to 9999 s	seconds	
Display-Graphical and concentrationAnalysis-Concentration, rate of change, initial and fina absorbance or % transmittanceSpectrum-Selectable 1, 2 or 5nmScan interval-Selectable 1, 2 or 5nmAnalysis-Absorbance or % transmittance and peak and valleysOther-Current time and date, user ID, instrument lock and method lockMethod storage-240Results storage-Limited by attached USBRemovable media-USB (supplied)OutputsAnalogue, RS232, Integral printerUSB, Analogue, RS232, Integral printer	Calibration			Blank with a single standard or factor		
Analysis-Concentration, rate of change, initial and final absorbance or % transmittanceSpectrumScan interval-Selectable 1, 2 or 5nmAnalysisAbsorbance or % transmittance and peak and valleysOtherGLP-Current time and date, user ID, instrument lock and method lockMethod storageResults storage-240Removable media-USB (supplied)OutputsAnalogue, RS232, Integral printerUSB, Analogue, RS232, Integral printer	Resolution			Selectable 1/0.1/0.01/0.001		
SpectrumScan interval-Selectable 1, 2 or 5nmAnalysisAbsorbance or % transmittance and peak and valleysOther-Current time and date, user ID, instrument lock and method lockGLPCurrent time and date, user ID, instrument lock and method lockMethod storage240Results storage-Limited by attached USBRemovable media-USB (supplied)OutputsAnalogue, RS232, Integral printerUSB, Analogue, RS232, Integral printer	Display			Graphical and concentration		
SpectrumScan interval-Selectable 1, 2 or 5nmAnalysis-Absorbance or % transmittance and peak and valleysOther-Current time and date, user ID, instrument lock and method lockGLPMethod storage-240Results storage-Limited by attached USBRemovable media-USB (supplied)OutputsAnalogue, RS232, Integral printerUSB, Analogue, RS232, Integral printer	Analysis			Concentration, rate of ch	ange, initial and fina	
Scan interval-Selectable 1, 2 or 5nmAnalysis-Absorbance or % transmittance and peak and valleysOther-Current time and date, user ID, instrument lock and method lockGLPMethod storage-240Results storage-Limited by attached USBRemovable media-USB (supplied)OutputsAnalogue, RS232, Integral printerUSB, Analogue, RS232, Integral printer				absorbance or % transmi	ttance	
Analysis-Absorbance or % transmittance and peak and valleysOther-Absorbance or % transmittance and peak and valleysGLP-Current time and date, user ID, instrument lock and method lockMethod storage-240Results storage-Limited by attached USBRemovable media-USB (supplied)OutputsAnalogue, RS232, Integral printerUSB, Analogue, RS232, Integral printer	Spectrum					
OtherGLP-Current time and date, user ID, instrument lock and method lockMethod storage-240Results storage-Limited by attached USBRemovable media-USB (supplied)OutputsAnalogue, RS232, Integral printerUSB, Analogue, RS232, Integral printer	Scan interval			Selectable 1, 2 or 5nm		
OtherGLP-Current time and date, user ID, instrument lock and method lockMethod storage-240Results storage-Limited by attached USBRemovable media-USB (supplied)OutputsAnalogue, RS232, Integral printerUSB, Analogue, RS232, Integral printerSize (w x d x h)	Analysis			Absorbance or % transmi	ttance and peak and	
GLP-Current time and date, user ID, instrument lock and method lockMethod storage-240Results storage-Limited by attached USBRemovable media-CVSB (supplied)OutputsAnalogue, RS232, Integral printerUSB, Analogue, RS232, Integral printerSize (wx d x h)				valleys		
Method storage-instrument lock and method lockMethod storage-240Results storage-Limited by attached USBRemovable media-USB (supplied)OutputsAnalogue, RS232, Integral printerUSB, Analogue, RS232, Integral printerSize (w x d x h)	Other					
Method storage-240Results storage-Limited by attached USBRemovable media-USB (supplied)OutputsAnalogue, RS232, Integral printerUSB, Analogue, RS232, Integral printerSize (w x d x h)	GLP					
Results storage-Limited by attached USBRemovable media-USB (supplied)OutputsAnalogue, RS232, Integral printerUSB, Analogue, RS232, Integral printerSize (w x d x h)				instrument lock and meth	nod lock	
Removable media USB (supplied) Outputs Analogue, RS232, Integral printer USB, Analogue, RS232, Integral printer Size (w x d x h)	Method storage			240		
OutputsAnalogue, RS232, Integral printerUSB, Analogue, RS232, Integral printerSize (w x d x h)				Limited by attached USB		
Size (w x d x h)	Removable media			USB (supplied)		
	Outputs				.	

Ordering information

Part Code	Description
730 001	7300 spectrophotometer fitted with 10x10mm cuvette holder
730 501	7305 spectrophotometer fitted with 10x10mm cuvette holder
731 001	7310 spectrophotometer fitted with 10x10mm cuvette holder
731 501	7315 spectrophotometer fitted with 10x10mm cuvette holder



www.thebestspectrophotometer.com

Jenway are proud to announce the launch of the new microsite **www.thebestspectrophotometer.com**. The microsite is dedicated to the extensive range of spectrophotometers and accessories offered by Jenway.

Visit **www.thebestspectrophotometer.com** to view the exciting videos for the 73 series spectrophotometers. The videos demonstrate how easy it is to navigate the icon driven software and fit the optional printer. There is also a video demonstrating how to change the standard 10x10mm path length cuvette holder to the automatic 8 position cuvette holder.

Jenway are proud to announce the launch of the official FaceBook page. Become a fan of Jenway on Facebook and receive all the latest product information, images and updates for all Jenway's products. The 73 series videos can also be viewed on the Jenway Facebook page as well as on the Bibby Scientific channel on YouTube.

Jenway is also on Twitter so follow us to receive all the latest news and special offers for the whole Jenway product range.



www.youtube.com/bibbyscientific



Bibby Scientific - UK (Group HQ) Beacon Road, Stone, Staffordshire, ST15 0SA, United Kingdom Tel: +44 (0)1785 812121 Fax: +44 (0)1785 813748 e-mail: sales@bibby-scientific.com

Bibby Scientific France SAS -ZI du Rocher Vert BP 79 -77793 Nemours Cedex Tél: +33 (0)1 64 45 13 13 Fax: +33 (0)1 64 45 13 00 e- mail : bsf@bibby-scientific.fr

Bibby Scientific Italia S.r.l. Via Alcide De Gasperi n. 56 20070 Riozzo di Cerro al Lambro (MI) Tel: +39 029 812 9917 +39 029 823 6266 Fax: +39 029 823 0211 +39 029 811 9288 e-mail: marketing@bibby-scientific.it

Bibby Scientific - US 3 Terri Lane, Suite 10, Burlington, NJ 08016, USA Tel: +1 609 589 2560 Fax: +1 609 589 2571 e-mail: labproducts@techneusa.com

Bibby Scientific - Middle East PO Box 27842 Engomi 2433 Nicosia Cyprus Tel: + 357 22 660 423 Fax: + 357 22 660 424 e-mail: sales@bibby-scientific.me